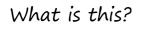


scaricato da www.risorsedidattiche.net

classroom objects

What is this? It is a pencil.







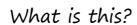
Is this a notebook?

Yes,



Is this a crayon?





It is a



What is this?



Is this a schoolbag?

No,

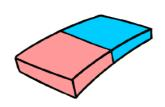


Is this a desk?



What is this?

.....



What is this?



Is this a chair?



Is this a map?



LASS RO

Find ten classroom things in the word search.

R	U	L	Е	R	Α	Р	Т
M	I	G	С	U	M	Е	Е
Α	G	L	0	В	Е	Ν	Α
Р	F	Е	С	В	Α	G	С
S	Т	U	D	Е	Ν	Т	Н
0	D	0	0	R	S	В	Е
Р	Е	Ν	С	I	L	J	R

Choose the correct answer.







- a) rubber & pencil b) chalk & sponge
- c) bag & pen
- a) classroom b) bathroom
- c) bedroom
- a) bag & book b) bag & boxes c) bag & books





- a) teacher & table b) teacher & board
- c) teacher & desk
- a) pen & paint b) pencil & paint
- c) brush & paint



a) box & pencil

c) rubber & pen

b) rubber & pencil

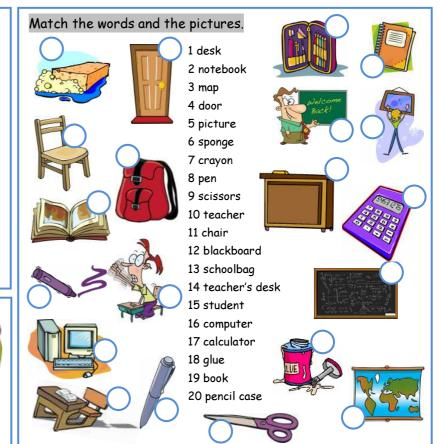


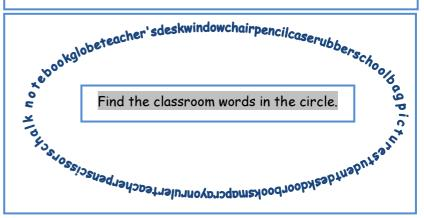


- a) book & pencil b) notebook & pen
- c) notebook & pencil



- a) student & book b) student & bag
- c) student & box





What or who are they?

scissors globe picture teacher rubber ruler pencil bag student blackboard

- 1 A drawing, painting or photograph: _
- 2 A dark board that a teacher writes on with chalk:

3 A thin piece of wood with grey or coloured stuff inside it. They are used for writing or drawing:

4 A small thing that you use for taking away marks that you have made with a pencil: _

5 A tool for cutting that has two sharp parts that are joined

6 A thing made of cloth or leather for holding and carrying things: _

7 A long piece of plastic, metal or wood that you use for drawing

8 A ball with a map of the world on it:

9 A person who learns at school: 10 A person whose job is to teach: ___

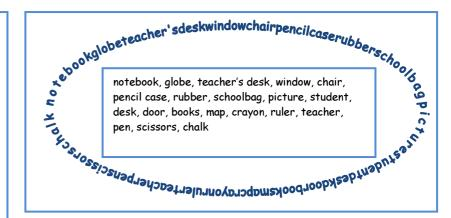
straight lines or for measuring things: __

Put the letters in the correct order. 1 babkdolcar: 2 pasneo: 3 aicrh: 4 elcnip: 5 lerru: 6 rycoan: 7 tprcuie: 8 obgel: 9 rtcempou: 10 aheecrt:



Find ten classroom things in the word search.

R	υ	L	E	R	Α	P	Τ
М	Ι	G	С	υ	M	E	E
A	G	L	0	В	E	N	A
P	F	Е	С	В	Α	G	С
5	Т	υ	D	Ε	N	Т	Н
0	D	0	0	R	S	В	Ε
P	Ε	N	С	I	L	J	R



What or who are they?

scissors globe picture teacher rubber ruler pencil bag student blackboard

- 1 A drawing, painting or photograph: picture
- 2 A dark board that a teacher writes on with chalk: blackboard
- 3 A thin piece of wood with grey or coloured stuff inside it. They are used for writing or drawing: **pencil**
- 4 A small thing that you use for taking away marks that you have made with a pencil: rubber
- 5 A tool for cutting that has two sharp parts that are joined together: scissors
- 6 A thing made of cloth or leather for holding and carrying things: bag
- 7 A long piece of plastic, metal or wood that you use for drawing straight lines or for measuring things: ruler
- 8 A ball with a map of the world on it: globe
- 9 A person who learns at school: student
- 10 A person whose job is to teach: teacher

Put the letters in the correct order.

1 babkdolcar: blackboard

2 pgsneo: sponge

3 aicrh: chair

4 elcnip: pencil

5 lerru: ruler

6 rycoan: crayon

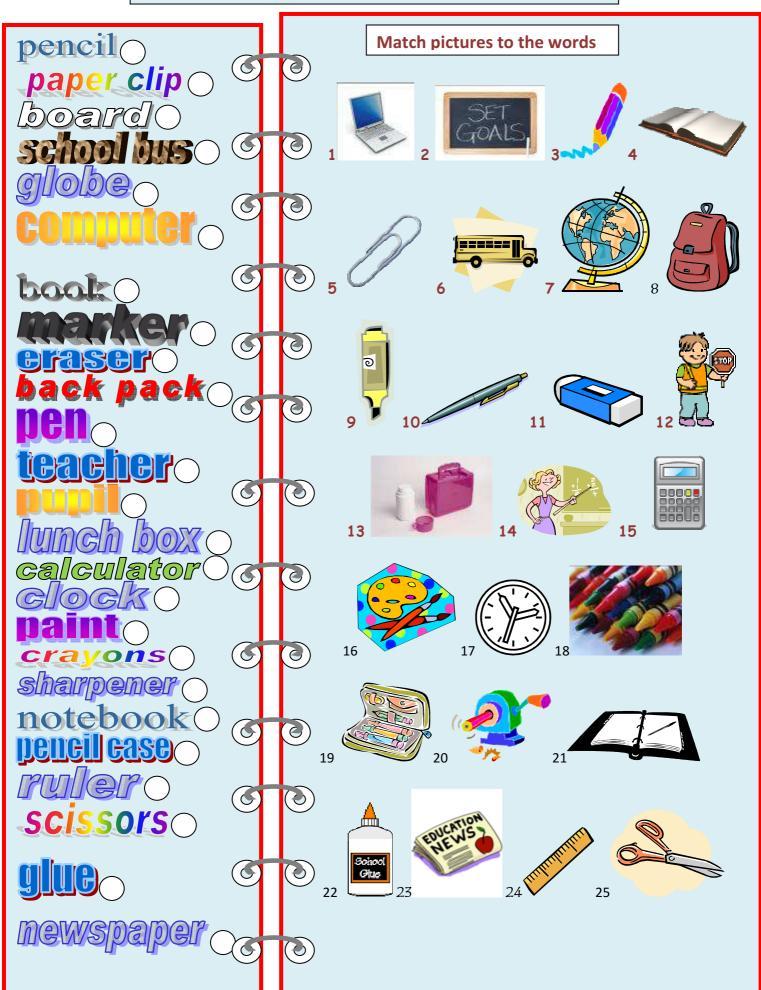
7 tprcuie: picture

8 obgel: globe

9 rtcempou: computer

10 aheecrt: teacher

Our classroom



scaricato da www.risorsedidattiche.net

Color the school objects:











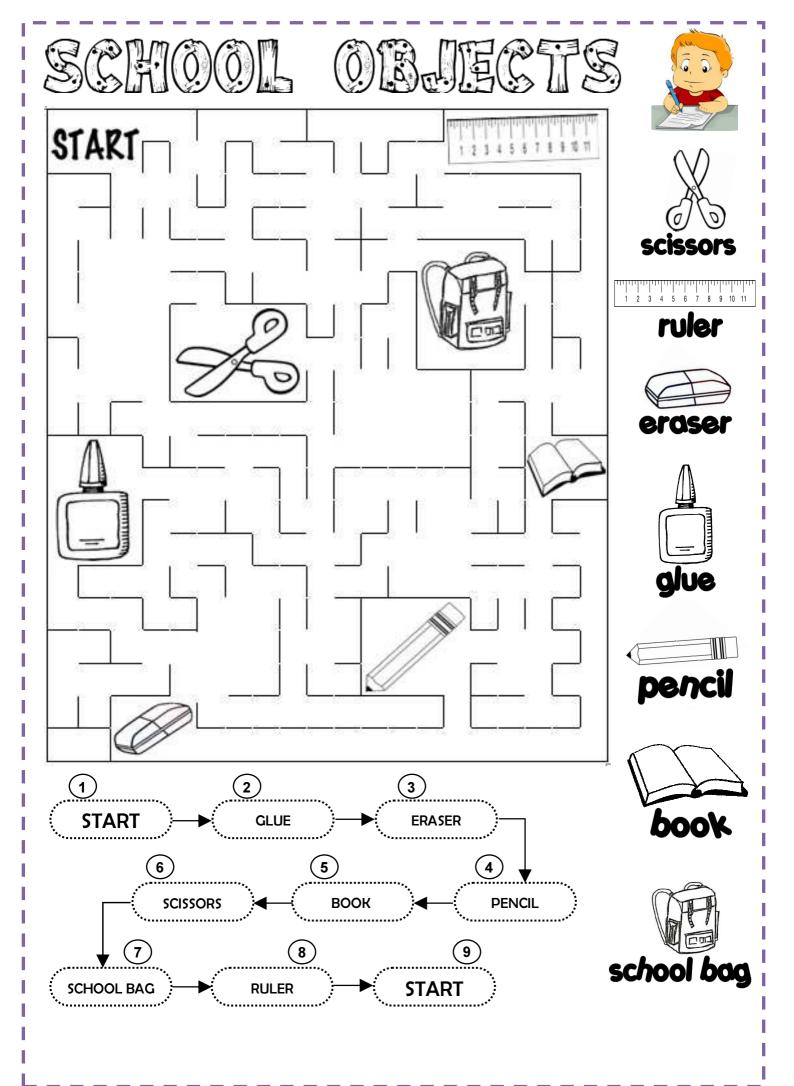




- 1. Color the book orange.
- 2. The pencil is green.
- 3. Color the calculator brown.
- 4. The school bus is yellow.
- 5. Color the ruler purple. -
- 6. The globe is blue.
- 7. The newspaper is gray.
- 8. Color the scissors red.

Complete the sentences:
1. There are some pencils in
my
2. Where are my? I have
to cut now.
3. Can you find Mexico on the?
4. Do you see the? What
time is it?
5. Mother put me a sandwich in
my
6. Where is your? I
want to sit next to you.
Write the words in plural:
A pen
An eraser
A lunch box
A desk
A marker
A newspaper
A bus
A box








Label the pictures:

1. a diary – 2. a copy book - 3. a stick of glue – 4. a book – 5. a ruler – 6. a highlighter – 7. a pencil sharpener – 8. a rubber – 9. a pencil – 10. a pencil-case – 11. a fountain pen – 12. scissors – 13. a schoolbag – 14. a pen – 15. colouring pencils

In the classroom

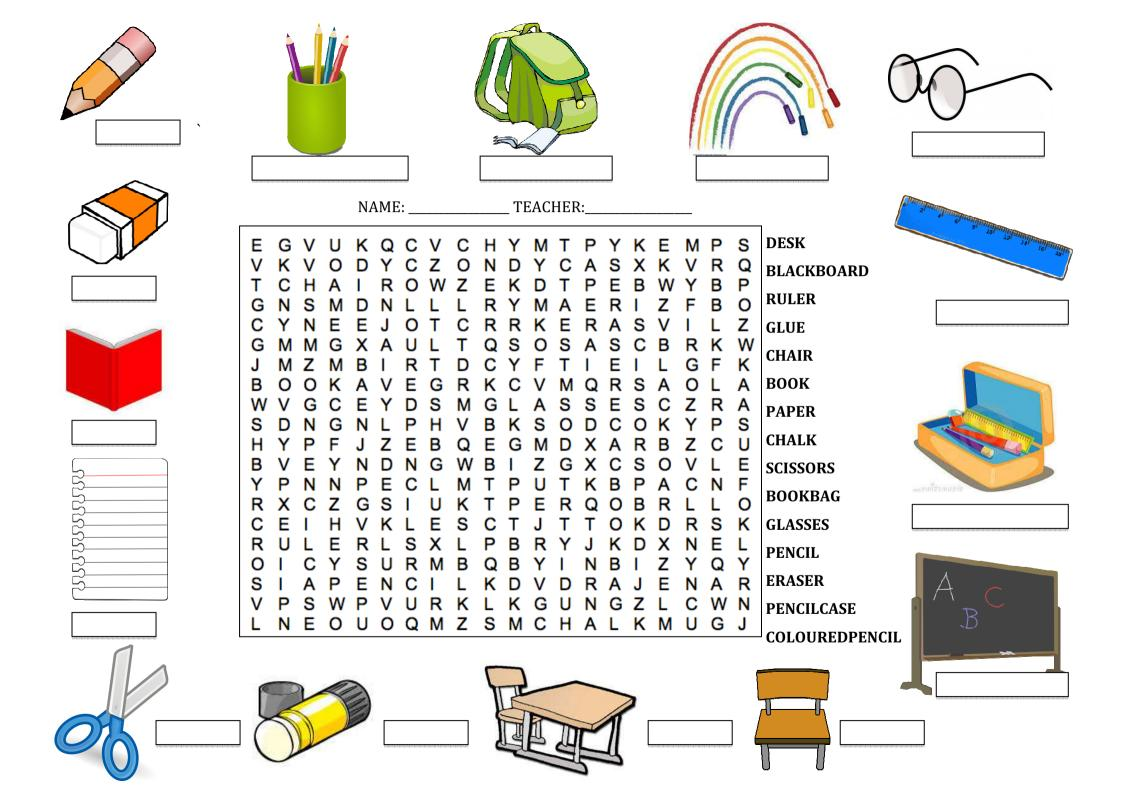


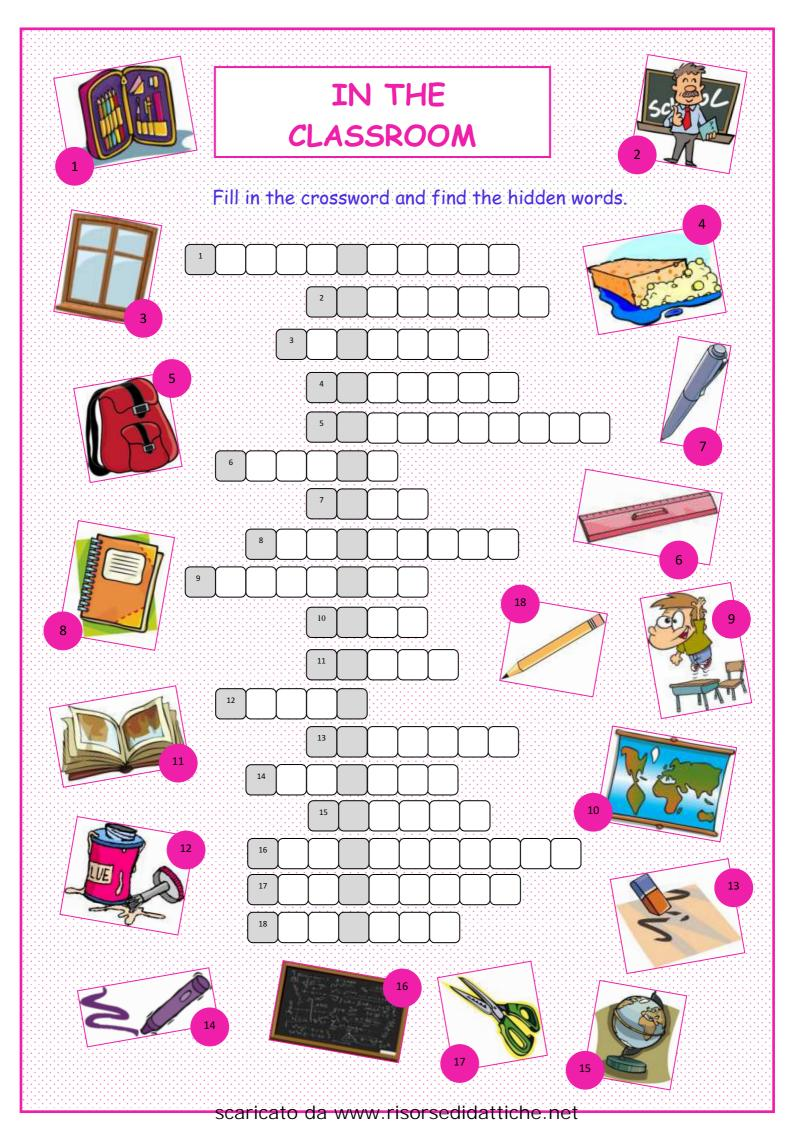
Label the pictures:

1. to pull <u>up</u> the blinds – 2. a waste paper basket – 3. a chair – 4. a teacher – 5. a wall - 6. a locker – 7. to Throw into the basket - 8. to switch <u>on</u> the light – 9. a desk – 10. a pupil – 11. a board – 12. the blinds - 13. to switch <u>off</u> the light – 14. a cupboard – 15. a window – 16. to pull down the blinds – 17. a door – 18. a computer – 19. a map


CLASSROOM OBJECTS Match the words to the pictures 1 3 6 4 5 write on: 9 10 11 8 12 AR books ruler highlighter glue backpack scissors paper eraser felt tip pens sharpener set square compass coloring pencils paper clip board protractor pencil-case sellotape pencil globe watercolor paint calculator copybook stapler 16 13 15 17 18 14 19 20 21 22 23 24

scaricato da www.risorsedidattiche.net





KEY









1_____2

3_____







4____ 5____ 6___









7____ 8___ 9___ 10 ___ _









11____ 12___ 13____ 14____